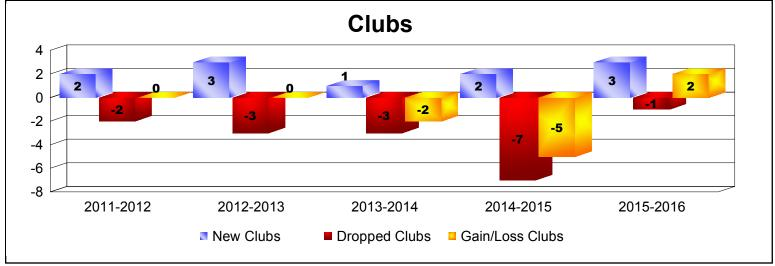
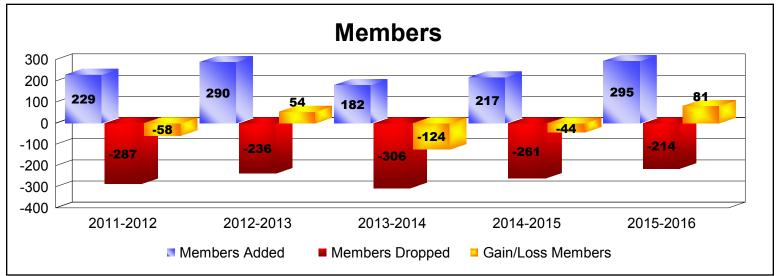
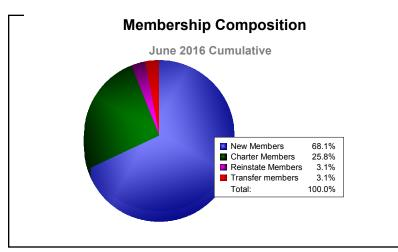
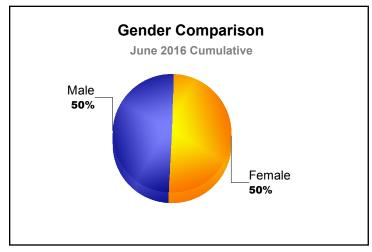
District LB 4 As of June 2016 Cumulative

Year	New Clubs	Dropped Clubs	Gain/ Loss Clubs	New Members	Charter Members	Reinstate Members	Transfer Members	Total Member Added	Total Members Dropped	Gain/ Loss Members
2011-2012	2	-2	0	155	61	9	4	229	-287	-58
2012-2013	3	-3	0	166	88	31	5	290	-236	54
2013-2014	1	-3	-2	146	26	6	4	182	-306	-124
2014-2015	2	-7	-5	146	58	9	4	217	-261	-44
2015-2016	3	-1	2	201	76	9	9	295	-214	81
Average	2	-3	-1	163	62	13	5	243	-261	-18









MBR0065 Page 1 of 1 9/15/2016 10:42:05AM